
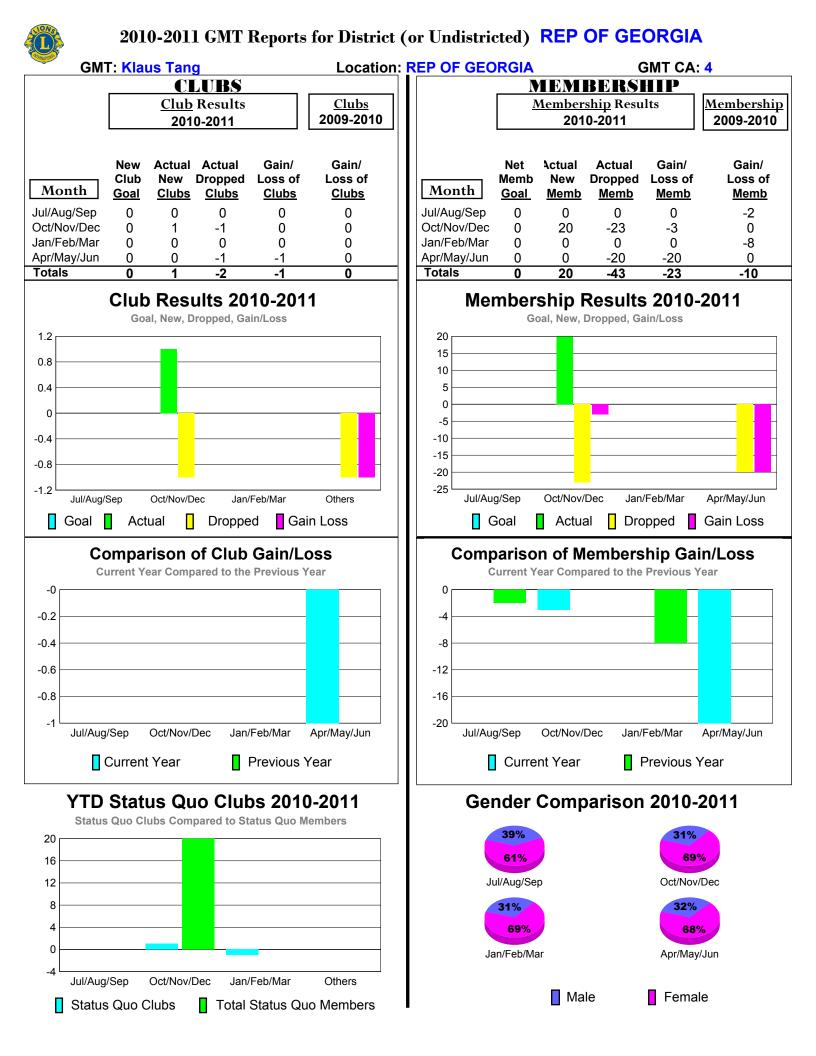




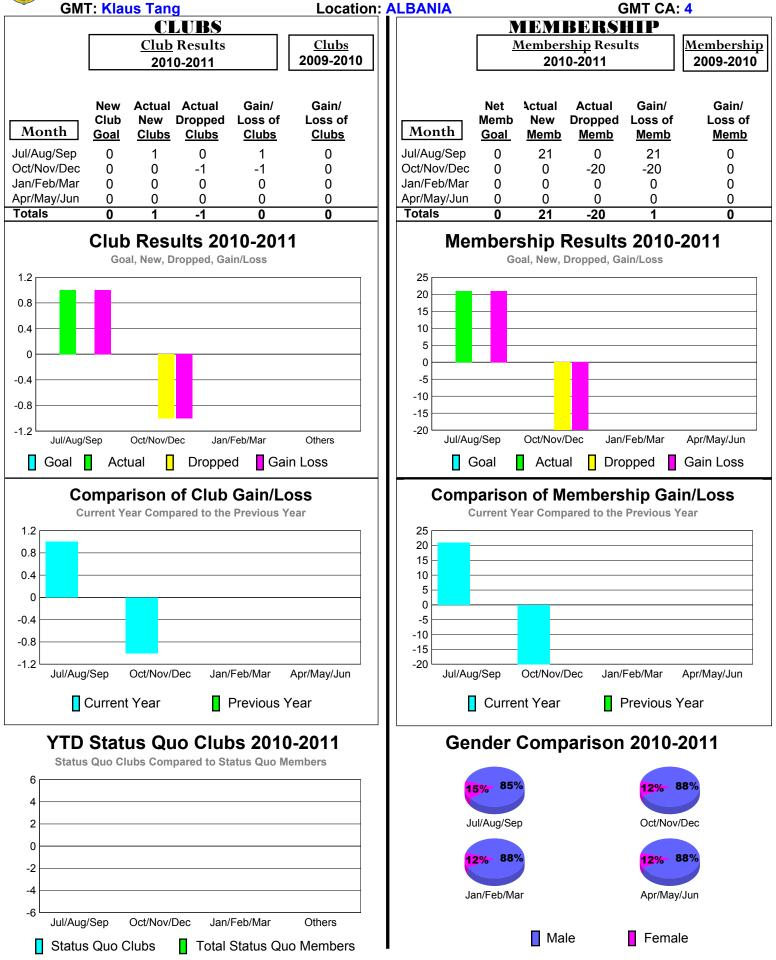
# 2010-2011 GMT Reports for District (or Undistricted) REP OF RUSSIA





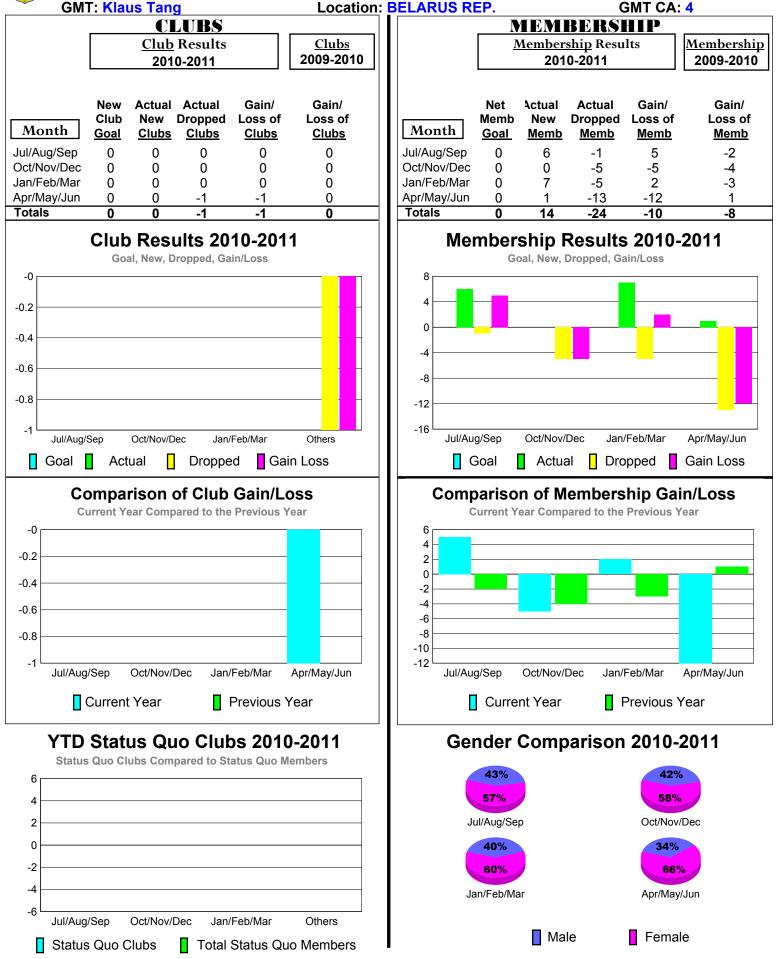


#### 2010-2011 GMT Reports for District (or Undistricted) ALBANIA



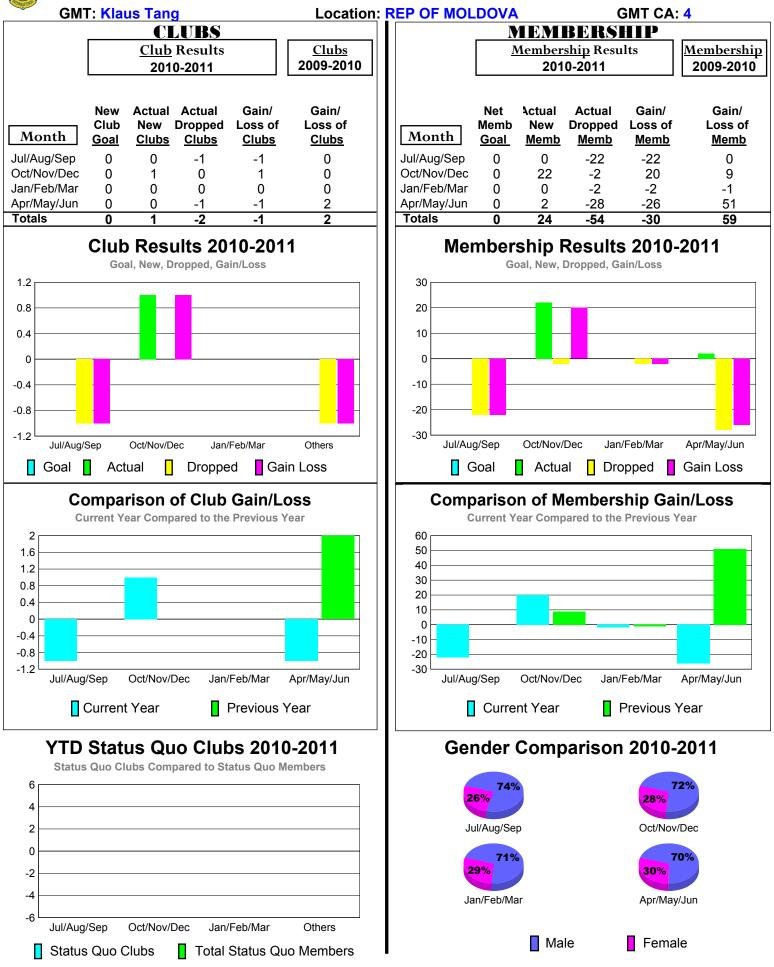


## 2010-2011 GMT Reports for District (or Undistricted) BELARUS REP.





### 2010-2011 GMT Reports for District (or Undistricted) REP OF MOLDOVA





# 2010-2011 GMT Reports for District (or Undistricted) REP OF LATVIA

						: F	REP OF LAT							
			LUBS	1	[]					BERSI				
			Results		<u>Clubs</u> 2009-2010				<u>Nember</u> 201	Membership				
	L	201	0-2011		2003-2010				201	0-2011		2009-2010		
				<b>-</b> • •	<b>•</b> • •			•• ·			<b>.</b>	• • •		
	New Club		Actual Dropped	Gain/ Loss of	Gain/ Loss of			Net Memb	Actual New	Actual Dropped	Gain/ Loss of	Gain/ Loss of		
Month	Goal	<u>Clubs</u>	<u>Clubs</u>	Clubs	Clubs		Month	<u>Goal</u>	Memb	Memb	Memb	Memb		
Jul/Aug/Sep	0	0	0	0	0		Jul/Aug/Sep	0	2	-4	-2	0		
Oct/Nov/Dec Jan/Feb/Mar	0 0	0 0	0 0	0 0	0 0		Oct/Nov/Dec Jan/Feb/Mar	0 0	2 2	-7 -1	-5 1	-3 -13		
Apr/May/Jun	0	0	0	0	0		Apr/May/Jun	0	2 5	-3	2	-15		
Totals	0	0	0	0	0		Totals	0	11	-15	-4	-15		
	Club	Resi	ults 20	10-201	1		Mei	nber	ship	Results	2010-	-2011		
	Goa	al, New, D	ropped, Ga	in/Loss	-					Dropped, Ga				
6							6							
4							4							
2							2					— <b>—</b> ——————————————————————————————————		
							0			<b>_</b>		<b>III</b>		
0							-2	-						
-2							-4							
-4							-6							
-6							-8		0.4/01-0.4		<b>F</b> = <b>b (0.4</b> = 1)			
Jul/Aug/		Oct/Nov/D		Feb/Mar	Others		Jul/Au	_	Oct/Nov/	_	Feb/Mar	Apr/May/Jun		
Goal	Act	uai	Droppe	d Ga	in Loss			Soal	Actua	al 📙 Dro	pped	Gain Loss		
C	ompai	rison d	of Club	Gain/L	oss		Comp	ariso	n of M	lembers	hip Ga	in/Loss		
C	urrent Ye	ear Comp	ared to the	Previous \	/ear		C	urrent Y	ear Comp	pared to the	Previous \	<b>′ear</b>		
6							2							
4							0-2							
2							-4		_					
0							-6				-			
-2							-8				-			
-4							-10							
-6	<i>'</i> 0	<u></u>		<b>-</b> 1.04			-14	10	0.111					
Jul/Aug	ј/Ѕер	Oct/Nov/I	Jec Jan/	Feb/Mar	Apr/May/Jun		Jul/Aug	J/Sep	Oct/Nov/	Dec Jan/i	-eb/Mar	Apr/May/Jun		
	Current	Year		Previous `	Year			Curre	nt Year	F	Previous `	Year		
		• -	o Club				Ger	nder	Comp	parison	2010-	2011		
	s Quo Cli	ubs Com	pared to St	atus Quo N	lembers			58%			55	1%		
6								43%			45%			
4														
2							Ju	Il/Aug/Se	р		Oct/Nov	//Dec		
0								54%			50	%		
-2								46%			<mark>50%</mark>	/		
-4							Ja	n/Feb/Ma	ar		Apr/May	/Jun		
-6 Jul/Aug	J/Sen	Oct/Nov/I	Dec .lan/	Feb/Mar	Others									
			_						Ma	le	Fema	le		
	s Quo C	JUDS	Total	Jaius Ql	io Members						-			

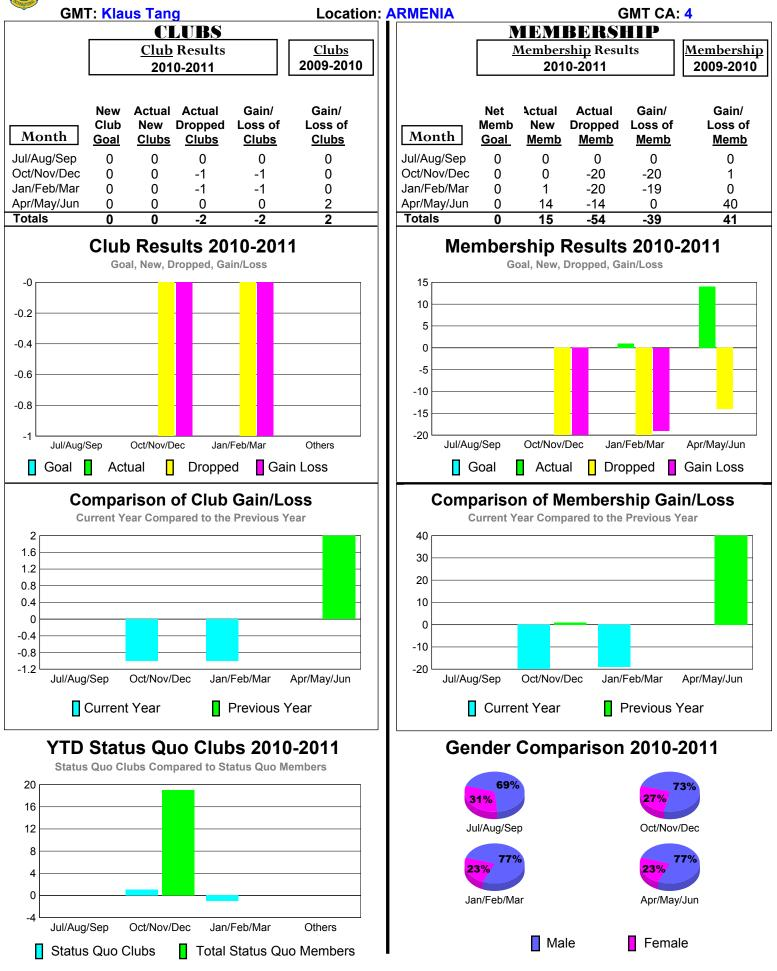


# 2010-2011 GMT Reports for District (or Undistricted) CITY OF PRISHTINA

GI	MT: <mark>Kla</mark>	us Tang	g		Location	: <b>C</b>	ITY OF	PRI	SHTIN	Α	(	GMT CA	: 4
		CI	LUBS						Ι	<b>MENI</b>	BERS	HIP	
			Results		Clubs						<u>ship</u> Resu		<u>Membership</u>
			0-2011		2009-2010						0-2011		2009-2010
									·				
	New		Actual	Gain/	Gain/				Net	Actual	Actual	Gain/	Gain/
Month	Club		Dropped	Loss of	Loss of		Mont	h	Memb	New	Dropped	Loss of	
	Goal	<u>Clubs</u>	<u>Clubs</u>	<u>Clubs</u>	<u>Clubs</u>				<u>Goal</u>	<u>Memb</u>	Memb	<u>Memb</u>	<u>Memb</u>
Jul/Aug/Sep		0	0	0	0		Jul/Aug/		0	0	0	0	0
Oct/Nov/De	-	0	0	0	0		Oct/Nov/		0	0	0	0	0
Jan/Feb/Ma	•	0	0	0	0		Jan/Feb/		0	0	0	0	4
Apr/May/Jur Totals	ו 0 ס ו	0 0	0 0	0	0		Apr/May	Jun	0 0	0 0	0 0	0	0 <b>4</b>
10(013	0	0	0	0	0		10(013		0	0	0	0	4
	Club	o Resi	ults 20 <sup>°</sup>	10-201	1			Me	mber	ship I	Results	<b>2010</b>	-2011
			ropped, Ga							-	Dropped, G		
6		- , - ,	-1-1				6			,	- [-] / -		
							Ŭ						
4							4						
2							2						
2							2						
0							0						
							-2						
-2							-2						
-4							-4						
-6 Jul/Au	ıg/Sep	Oct/Nov/D	ec Jan/	Feb/Mar	Others		-6 -	Jul/Au	g/Sep	Oct/Nov/	Dec Jan	/Feb/Mar	Apr/May/Jun
Goal	Ac	tual	Droppe	d 🛛 Ca	in Loss				Goal	Actu	al 🗌 Dro	pped	Gain Loss
			Бібррс		III 2033				Juan	Actu		ppcu	Odin E033
	lomna	rison	of Club	Gain/I	220		C	h	narien	n of M	amhars	hin Ga	in/Loss
	-		ared to the					-			pared to the	-	
	current i			FIEVIOUS	leal				Juitent I	ear comp		FIEVIOUS	Ieal
6													
4							3.5						
2							3						
0							2.5						
0							_						
-2							1.5						
-4													
							0.5						
-6 Jul/A	ug/Sep	Oct/Nov/I	Dec Jan/	Feb/Mar	Apr/May/Jun		0	lul/Au	g/Sep	Oct/Nov/	Dec Jan/	Feb/Mar	Apr/May/Jun
	•												
	Curren	t Year	- F	Previous	Year				Curre	nt Year		Previous	Year
ТТ	) Stat	us Qu	io Club	ns 201	0-2011			Ge	nder	Comr	oarison	2010-	2011
		• -	pared to Sta							00111		2010	2011
		000											
6								2	77%	6		23%	77%
4													
2								J	ul/Aug/Se	р		Oct/Nov	//Dec
0													
0									77%	6			77%
-2									3%			23%	
-4								1.	an/Feb/Ma	ar		Apr/May	v/ lun
								Ji		21		Apr/Ma	y/Juli
-6 Jul/A	ug/Sep	Oct/Nov/I	Dec Jan/	Feb/Mar	Others								
_	• •		_							Ma	le	Fema	ale
Stat	us Quo (	Jubs	l otal :	Status Qu	uo Members	1						-	

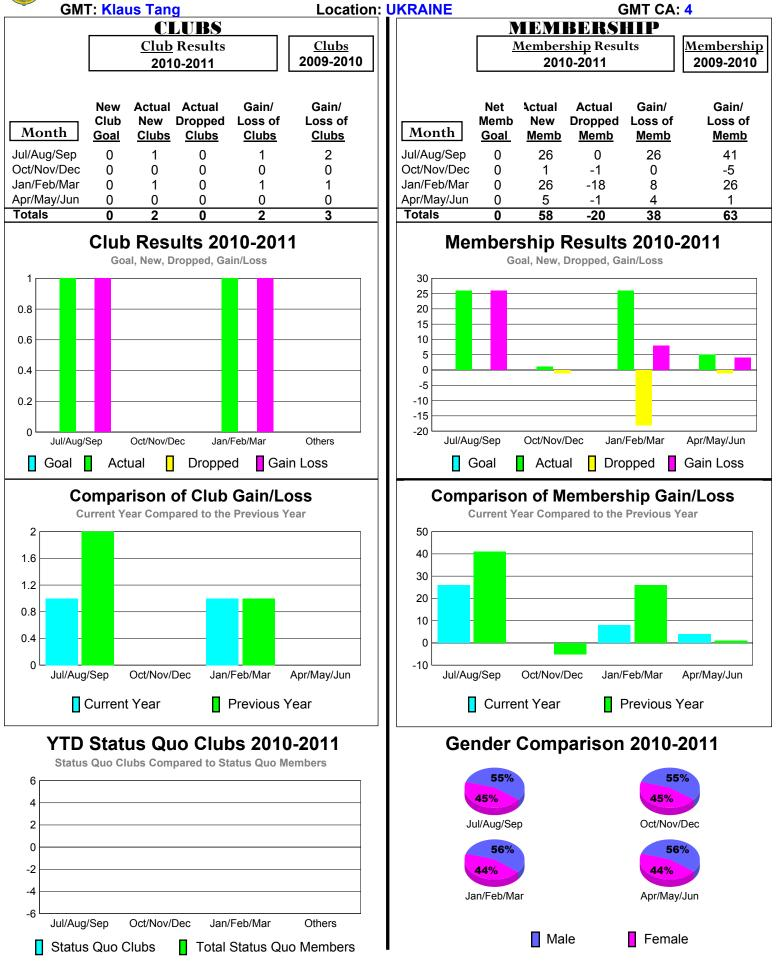


#### 2010-2011 GMT Reports for District (or Undistricted) ARMENIA





#### 2010-2011 GMT Reports for District (or Undistricted) UKRAINE





# 2010-2011 GMT Reports for District (or Undistricted) SERBIA

	I. Mat	is Tang	9		Location	S	ERBIA			(	GMT CA	: 4
		CI	LUBS					Ι	MEMI	BERS	HIP	
		Club	Results		Clubs			j	Member	<u>ship</u> Resu	lts	Membership
			0-2011		2009-2010					0-2011		2009-2010
	L				<u> </u>							
	New	Actual	Actual	Gain/	Gain/			Net	Actual	Actual	Gain/	Gain/
	Club		Dropped	Loss of	Loss of			Memb	New	Dropped	Loss of	Loss of
Month	<u>Goal</u>	<u>Clubs</u>	<u>Clubs</u>	<u>Clubs</u>	<u>Clubs</u>		Month	<u>Goal</u>	<u>Memb</u>	<u>Memb</u>	<u>Memb</u>	<u>Memb</u>
Jul/Aug/Sep	0	0	0	0	0		Jul/Aug/Sep	0	0	-3	-3	0
Oct/Nov/Dec	0	0	0	0	0		Oct/Nov/Dec		0	0	0	0
Jan/Feb/Mar	0	0	0	0	0		Jan/Feb/Mar	0	0	0	0	-1
Apr/May/Jun	0	0	0	0	0		Apr/May/Jun	0	0	0	0	0
Totals	0	0	0	0	0		Totals	0	0	-3	-3	-1
	<b>•</b> ••••	_								_		
	Club	Resi	ults 20	10-201	1		Me	mber	'ship l	Results	s 2010 <sup>.</sup>	-2011
	Goa	I, New, D	ropped, Ga	in/Loss				G	oal, New,	Dropped, Ga	ain/Loss	
6							-0					
							-0.4					
4												
							-0.8					
2							-1.2	-				
0							-1.6					
							-2					
-2												
-4							-2.4					
							-2.8					
-6							-3.2		0	(D	/ <b>F</b> =  = / <b>h</b> / <b>h</b> = =	A
Jul/Aug	/Sep	Oct/Nov/D	ec Jan/	Feb/Mar	Others		Jul/Au	ıg/Sep	Oct/Nov/	Dec Jan	/Feb/Mar	Apr/May/Jun
Goal	Act	ual 🛛	Droppe	ed 🛛 Ga	in Loss			Goal	Actu	al 🛛 Dro	opped	Gain Loss
C	ompai	rison d	of Club	Gain/L	oss		Com	pariso	on of M	lembers	hip Ga	in/Loss
	-										-	
		ar Comp	ared to the	Previous `	Year			Jurrent 1	'ear Com		Previous `	
6		ar Comp	ared to the	Previous `	Year			Surrent 1	ear Com	Jareu to the	Previous `	
6		ar Comp	ared to the	Previous	Year		-0	Surrent 1	ear Com		Previous `	
6		ear Comp	pared to the	Previous	Year		-0 -0.4	Surrent	ear Com		Previous `	
4		ear Comp	pared to the	Previous	Year		-0 -0.4 -0.8		ear Com		Previous `	
4		ear Comp	pared to the	Previous `	Year		-0 -0.4 -0.8 -1.2	Jurrent	ear Com		Previous	
4		ear Comp	ared to the	Previous `	Year		-0 -0.4 -0.8		ear Com		Previous `	
4		ar Comp	ared to the	Previous `	Year		-0 -0.4 -0.8 -1.2		'ear Comp		Previous	
4 2 0 -2		ear Comp	ared to the	Previous '	Year		-0 -0.4 -0.8 -1.2 -1.6		ear Comp		Previous	
4 2 0		ear Comp	ared to the	Previous '	Year		-0 -0.4 -0.8 -1.2 -1.6 -2	Surrent	ear Comp		Previous `	
4 2 0 -2 -4 -6							-0 -0.4 -0.8 -1.2 -1.6 -2 -2.4 -2.4 -2.8 -3.2					Year
4 2 0 -2 -4		oct/Nov/I		Feb/Mar	Year		-0 -0.4 -0.8 -1.2 -1.6 -2 -2.4 -2.4 -2.8 -3.2	Ig/Sep	Oct/Nov/		Feb/Mar	
4 2 0 -2 -4 -6 Jul/Aug	g/Sep	Oct/Nov/I	Dec Jan/	/Feb/Mar	Apr/May/Jun		-0 -0.4 -0.8 -1.2 -1.6 -2 -2.4 -2.4 -2.8 -3.2	ıg/Sep	Oct/Nov/	Dec Jan/	Feb/Mar	Year
4 2 0 -2 -4 -6 Jul/Aug		Oct/Nov/I	Dec Jan/		Apr/May/Jun		-0 -0.4 -0.8 -1.2 -1.6 -2 -2.4 -2.4 -2.8 -3.2	ıg/Sep		Dec Jan/		Year
4 2 0 -2 -4 -6 Jul/Aug	g/Sep Current	Oct/Nov/I Year	Dec Jan/	/Feb/Mar Previous	Apr/May/Jun Year		-0 -0.4 -0.8 -1.2 -1.6 -2 -2.4 -2.4 -2.8 -3.2 Jul/Au	ıg/Sep ] Curre	Oct/Nov/ ent Year	Dec Jan/	Feb/Mar Previous	Year
4 2 0 -2 -4 -6 Jul/Aug	g/Sep Current	Oct/Nov/I Year	Dec Jan/	/Feb/Mar Previous	Apr/May/Jun Year		-0 -0.4 -0.8 -1.2 -1.6 -2 -2.4 -2.4 -2.8 -3.2 Jul/Au	ıg/Sep ] Curre	Oct/Nov/ ent Year	Dec Jan/	Feb/Mar Previous	Year
4 2 0 -2 -4 -6 Jul/Aug	g/Sep Current	Oct/Nov/I Year JS QU	Dec Jan/	/Feb/Mar Previous	Apr/May/Jun Year 0-2011		-0 -0.4 -0.8 -1.2 -1.6 -2 -2.4 -2.4 -2.8 -3.2 Jul/Au	ıg/Sep ] Curre	Oct/Nov/ ent Year	Dec Jan/	Feb/Mar Previous	Year
4 2 0 -2 -4 -6 Jul/Aug	g/Sep Current	Oct/Nov/I Year JS QU	Dec Jan/	/Feb/Mar Previous	Apr/May/Jun Year 0-2011		-0 -0.4 -0.8 -1.2 -1.6 -2 -2.4 -2.8 -3.2 Jul/Au	ıg/Sep ] Curre nder	Oct/Nov/ ent Year <b>Comp</b>	Dec Jan/	Feb/Mar Previous	Year
4 2 0 -2 -4 -6 Jul/Aug •6 • • • • • • • • • • • • • • • • • •	g/Sep Current	Oct/Nov/I Year JS QU	Dec Jan/	/Feb/Mar Previous	Apr/May/Jun Year 0-2011		-0 -0.4 -0.8 -1.2 -1.6 -2 -2.4 -2.8 -3.2 Jul/Au	ıg/Sep ] Curre	Oct/Nov/ ent Year <b>Comp</b>	Dec Jan/	Feb/Mar Previous	Year
4 2 0 -2 -4 -6 Jul/Aug	g/Sep Current	Oct/Nov/I Year JS QU	Dec Jan/	/Feb/Mar Previous	Apr/May/Jun Year 0-2011		-0 -0.4 -0.8 -1.2 -1.6 -2 -2.4 -2.8 -3.2 Jul/Au	ıg/Sep ] Curre nder	Oct/Nov/ ent Year <b>Comp</b>	Dec Jan/	Feb/Mar Previous	Year
4 2 0 -2 -4 -6 Jul/Aug •6 • • • • • • • • • • • • • • • • • •	g/Sep Current	Oct/Nov/I Year JS QU	Dec Jan/	/Feb/Mar Previous	Apr/May/Jun Year 0-2011		-0 -0.4 -0.8 -1.2 -1.6 -2 -2.4 -2.8 -3.2 Jul/Au	ıg/Sep ] Curre nder	Oct/Nov/ ent Year <b>Comp</b>	Dec Jan/	Feb/Mar Previous	Year 
4 2 0 -2 -4 -6 Jul/Aug <b>YTD</b> Status 6 4 2	g/Sep Current	Oct/Nov/I Year JS QU	Dec Jan/	/Feb/Mar Previous	Apr/May/Jun Year 0-2011		-0 -0.4 -0.8 -1.2 -1.6 -2 -2.4 -2.8 -3.2 Jul/Au	Ig/Sep Curre nder 2% 88	Oct/Nov/ ent Year <b>Comp</b>	Dec Jan/	Feb/Mar Previous	Year 
4 2 0 -2 -4 -6 Jul/Aug VTD Status 6 4 2 0	g/Sep Current	Oct/Nov/I Year JS QU	Dec Jan/	/Feb/Mar Previous	Apr/May/Jun Year 0-2011		-0 -0.4 -0.8 -1.2 -1.6 -2 -2.4 -2.8 -3.2 Jul/Au	ig/Sep Curre nder 2% 88 Jul/Aug/Se	Oct/Nov/ ent Year <b>Comp</b>	Dec Jan/	Feb/Mar Previous 2010- 12% Oct/Nov	Year 
4 2 0 -2 -4 -6 Jul/Aug <b>YTD</b> Status 6 4 2	g/Sep Current	Oct/Nov/I Year JS QU	Dec Jan/	/Feb/Mar Previous	Apr/May/Jun Year 0-2011		-0 -0.4 -0.8 -1.2 -1.6 -2 -2.4 -2.8 -3.2 Jul/Au	ig/Sep Curre nder 2% 88 ul/Aug/Se	Oct/Nov/ ent Year <b>Comp</b>	Dec Jan/	Feb/Mar Previous 2010- 12% Oct/Nov	Year  Apr/May/Jun Year -2011 88% //Dec
4 2 0 -2 -4 -6 Jul/Aug <b>YTD</b> Status 6 4 2 0 -2 -4 -6 -6 -2 -4 -6 -6 -6 -2 -4 -6 -6 -2 -4 -6 -6 -2 -4 -6 -6 -7 -6 -7 -6 -7 -6 -7 -6 -7 -7 -6 -7 -6 -7 -7 -6 -7 -7 -7 -7 -7 -7 -7 -7 -7 -7	g/Sep Current	Oct/Nov/I Year JS QU	Dec Jan/	/Feb/Mar Previous	Apr/May/Jun Year 0-2011		-0 -0.4 -0.8 -1.2 -1.6 -2 -2.4 -2.8 -3.2 Juli/Au	1g/Sep Curre nder 2% 88 Jul/Aug/Se 2% 88	Oct/Nov/ ent Year Comp %	Dec Jan/	Feb/Mar Previous 2010- 12% Oct/Nov	Year  Apr/May/Jun Year 2011 88% //Dec 88%
4 2 0 -2 -4 -6 Jul/Aug <b>YTD</b> Status 6 4 2 0 -2 -4 -6 Jul/Aug	g/Sep Current	Oct/Nov/I Year JS QU	Dec Jan/	/Feb/Mar Previous	Apr/May/Jun Year 0-2011		-0 -0.4 -0.8 -1.2 -1.6 -2 -2.4 -2.8 -3.2 Juli/Au	ig/Sep Curre nder 2% 88 Jul/Aug/Se	Oct/Nov/ ent Year Comp %	Dec Jan/	Feb/Mar Previous 2010- 12% Oct/Nov	Year  Apr/May/Jun Year 2011 88% //Dec 88%
4 2 0 -2 -4 -6 Jul/Aug VTD Status 6 4 2 0 -2 -4 -6 Jul/Aug	g/Sep Current Statu s Quo Clu	Oct/Nov/I Year JS Qu	Dec Jan/	/Feb/Mar Previous DS 2010 atus Quo N	Apr/May/Jun Year O-2011 Jembers		-0 -0.4 -0.8 -1.2 -1.6 -2 -2.4 -2.8 -3.2 Juli/Au	1g/Sep Curre nder 2% 88 Jul/Aug/Se 2% 88	Oct/Nov/ ent Year Comp %	Dec Jan/	Feb/Mar Previous 2010- 12% Oct/Nov	Year  Apr/May/Jun Year 2011 88% //Dec 88%
4 2 0 -2 -4 -6 Jul/Aug Status 6 4 2 0 -2 -4 -6 Jul/Aug	g/Sep Current Statu s Quo Clu	Oct/Nov/I Year JS Qu Jbs Com	Dec Jan/	/Feb/Mar Previous DS 2010 atus Quo M	Apr/May/Jun Year 0-2011		-0 -0.4 -0.8 -1.2 -1.6 -2 -2.4 -2.8 -3.2 Juli/Au	1g/Sep Curre nder 2% 88 Jul/Aug/Se 2% 88	Oct/Nov/ ent Year Comp %	Dec Jan/	Feb/Mar Previous 2010- 12% Oct/Nov	Year